RESEARCH

Open Access



It is time to define an organizational model for the prevention and management of infections along the surgical pathway: a worldwide cross-sectional survey

Massimo Sartelli^{1*}, Francesco M. Labricciosa², Federico Coccolini³, Raul Coimbra⁴, Fikri M. Abu-Zidan⁵, Luca Ansaloni⁶, Majdi N. Al-Hasan⁷, Shamshul Ansari⁸, Philip S. Barie⁹, Miguel Angel Caínzos¹⁰, Marco Ceresoli¹¹, Massimo Chiarugi³, Jeffrey A. Claridge¹², Enrico Cicuttin³, Evan Patchen Dellinger¹³, Donald E. Fry¹⁴, Xavier Guirao¹⁵, Timothy Craig Hardcastle¹⁶, Andreas Hecker¹⁷, Ari K. Leppäniemi¹⁸, Andrey Litvin¹⁹, Sanjay Marwah²⁰, Emilio Maseda²¹, John E. Mazuski²², Ziad Ahmed Memish²³, Andrew W. Kirkpatrick²⁴, Leonardo Pagani²⁵, Mauro Podda²⁶, Huseyin Kemal Rasa²⁷, Boris E. Sakakushev²⁸, Robert G. Sawyer²⁹, Fabio Tumietto³⁰, Yonghong Xiao³¹, Wedad Faraj Aboubreeg³², Harissou Adamou³³, Lali Akhmeteli³⁴, Emrah Akin³⁵, Maria Grazia Alberio³⁶, Felipe Alconchel³⁷, Ibrahim Amadou Magagi³³, Ana Belén Araúz³⁸, Giulio Argenio³⁹, Boyko C. Atanasov⁴⁰, Semra Demirli Atici⁴¹, Selmy Sabry Awad⁴², Efstratia Baili⁴³, Lovenish Bains⁴⁴, Miklosh Bala⁴⁵, Oussama Baraket⁴⁶, Suman Baral⁴⁷, Vladislav A. Belskii⁴⁸, Moussa Benboubker⁴⁹, Offir Ben-Ishay⁵⁰, Pierpaolo Bordoni⁵¹, Abdalia Boumédiène⁵², Giuseppe Brisinda⁵³, Laura Cavazzuti⁵⁴, Sujith J. Chandy⁵⁵, Maria Michela Chiarello⁵⁶, Nicola Cillara⁵⁷, Guglielmo Clarizia⁵¹, Maria-Elena Cocuz⁵⁸, Iuliu Gabriel Cocuz⁵⁹, Luigi Conti⁶⁰, Raffaella Coppola⁶¹, Yunfeng Cui⁶², Jacek Czepiel⁶³, Fabrizio D'Acapito⁶⁴, Dimitrios Damaskos⁶⁵, Koray Das⁶⁶, Belinda De Simone⁶⁷, Samir Delibegovic⁶⁸, Zaza Demetrashvili⁶⁹, Dzemail S. Detanac⁷⁰, Sameer Dhingra⁷¹, Stefano Di Bella⁷², Evgeni N. Dimitrov⁷³, Agron Dogjani⁷⁴, Mario D'Oria⁷⁵, Irina Magdalena Dumitru⁷⁶, Mutasim M. Elmangory⁷⁷, Octavian Enciu⁷⁸, Massimo Fantoni⁷⁹, Daniela Filipescu⁸⁰, Francesco Fleres⁵¹, Domitilla Foghetti⁸¹, Pietro Fransvea⁵³, Mahir Gachabayov⁸², Rita Galeiras⁸³, Gianni Gattuso⁸⁴, Wagih M. Ghannam⁸⁵, Valeria Ghisetti⁸⁶, Giorgio Giraudo⁸⁷, Kebebe Bekele Gonfa⁸⁸, Emre Gonullu⁸⁹, Yousif Tag Elsir Y. Hamad⁹⁰, Matthias Hecker⁹¹, Arda Isik⁹², Nizar Ismail⁹³, Azzain Ismail⁹⁴, Sumita Agarwal Jain⁹⁵, Souha S. Kani⁹⁶, Garima Kapoor⁹⁷, Ilias Karaiskos⁹⁸, Alfie J. Kavalakat⁹⁹, Jakub Kenig¹⁰⁰, Faryal Khamis¹⁰¹, Vladimir Khokha¹⁰², Ronald Kiguba¹⁰³, Jae II Kim¹⁰⁴, Yoshiro Kobe¹⁰⁵, Kenneth Yuh Yen Kok¹⁰⁶, Bojan M. Kovacevic¹⁰⁷, Igor Andreevich Kryvoruchko¹⁰⁸, Akira Kuriyama¹⁰⁹, Aitor Landaluce-Olavarria¹¹⁰, Konstantinos Lasithiotakis¹¹¹, Varut Lohsiriwat¹¹², Eftychios Lostoridis¹¹³, Davide Luppi¹¹⁴, Gustavo Miguel Machain Vega¹¹⁵, Marc Maegele¹¹⁶, Athanasios Marinis¹¹⁷, Gennaro Martines¹¹⁸, Aleix Martínez-Pérez¹¹⁹, Damien Massalou¹²⁰, Cristian Mesina¹²¹, Gökhan Metan¹²², María Guadalupe Miranda-Novales¹²³, Shyam Kumar Mishra¹²⁴, Mohaned Ibrahim Hussein Mohamed¹²⁵, Ali Yasen Y. Mohamedahmed¹²⁶, Ismael Mora-Guzmán¹²⁷,

Full list of author information is available at the end of the article



© The Author(s) 2022. **Open Access** This article is licensed under a Creative Commons Attribution 4.0 International License, which permits use, sharing, adaptation, distribution and reproduction in any medium or format, as long as you give appropriate credit to the original author(s) and the source, provide a link to the Creative Commons licence, and indicate if changes were made. The images or other third party material in this article are included in the article's Creative Commons licence, unless indicated otherwise in a credit line to the material. If material is not included in the article's Creative Commons licence and your intended use is not permitted by statutory regulation or exceeds the permitted use, you will need to obtain permission directly from the copyright holder. To view a copy of this licence, visit http://creativecommons.org/licenses/by/4.0/. The Creative Commons Public Domain Dedication waiver (http://creativecommons.org/publicdomain/zero/1.0/) applies to the data made available in this article, unless otherwise stated in a credit line to the data.

^{*}Correspondence: massimosartelli@gmail.com

¹ Department of Surgery, Macerata Hospital, Macerata, Italy

Francesk Mulita¹²⁸, Ana-Maria Musina¹²⁹, Pradeep H. Navsaria¹³⁰, Ionut Negoi¹³¹, Gabriela Elisa Nita¹¹⁴, Donal B. O'Connor¹³², Carlos Alberto Ordoñez¹³³, Desiré Pantalone¹³⁴, Arpád Panyko¹³⁵, Aristeidis Papadopoulos¹³⁶, Nikolaos Pararas¹³⁷, Francesco Pata¹³⁸, Tapan Patel¹³⁹, Gianluca Pellino¹⁴⁰, Teresa Perra¹⁴¹, Gennaro Perrone¹⁴², Antonio Pesce¹⁴³, Tadeja Pintar¹⁴⁴, Georgi Ivanov Popivanov¹⁴⁵, Alberto Porcu¹⁴¹, Martha Alexa Quiodettis¹⁴⁶, Razrim Rahim¹⁴⁷, Ashrarur Rahman Mitul¹⁴⁸, Martin Reichert¹⁷, Miran Rems¹⁴⁹, Glendee Yolande Reynolds Campbell¹⁵⁰, Nuno Rocha-Pereira¹⁵¹, Gabriel Rodrigues¹⁵², Gustavo Eduardo Roncancio Villamil^{153,154}, Stefano Rossi¹⁵⁵, Ibrahima Sall¹⁵⁶, Hossein Samadi Kafil¹⁵⁷, Diego Sasia⁸⁷, Jeremiah Seni¹⁵⁸, Charalampos Seretis¹⁵⁹, Mario Serradilla-Martín¹⁶⁰, Vishal G. Shelat¹⁶¹, Boonying Siribumrungwong¹⁶², Mihail Slavchev¹⁶³, Leonardo Solaini¹⁶⁴, Boun Kim Tan¹⁶⁵, Antonio Tarasconi¹⁴², Dario Tartaglia³, Elena Adelina Toma⁷⁸, Gia Tomadze¹⁶⁶, Adriana Toro¹⁶⁷, Marcos Roberto Tovani-Palone¹⁶⁸, Harry van Goor¹⁶⁹, Alin Vasilescu¹⁷⁰, Andras Vereczkei¹⁷¹, Massimiliano Veroux¹⁷², Sergio Alberto Weckmann¹⁷³, Lukas Werner Widmer¹⁷⁴, Alilbrahim Yahya¹⁷⁵, Sanoop K. Zachariah¹⁷⁶, Andee Dzulkarnaen Zakaria¹⁷⁷, Nadezhda Zubareva¹⁷⁸, Wietse P. Zuidema¹⁷⁹, Isidoro Di Carlo¹⁷², Francesco Cortese¹⁸⁰, Gian Luca Baiocchi^{181,182}, Ronald V. Maier¹⁸³ and Fausto Catena¹⁸⁴

Abstract

Background: The objectives of the study were to investigate the organizational characteristics of acute care facilities worldwide in preventing and managing infections in surgery; assess participants' perception regarding infection prevention and control (IPC) measures, antibiotic prescribing practices, and source control; describe awareness about the global burden of antimicrobial resistance (AMR) and IPC measures; and determine the role of the Coronavirus Disease 2019 pandemic on said awareness.

Methods: A cross-sectional web-based survey was conducted contacting 1432 health care workers (HCWs) belonging to a mailing list provided by the Global Alliance for Infections in Surgery. The self-administered questionnaire was developed by a multidisciplinary team. The survey was open from May 22, 2021, and June 22, 2021. Three reminders were sent, after 7, 14, and 21 days.

Results: Three hundred four respondents from 72 countries returned a questionnaire, with an overall response rate of 21.2%. Respectively, 90.4% and 68.8% of participants stated their hospital had a multidisciplinary IPC team or a multidisciplinary antimicrobial stewardship team. Local protocols for antimicrobial therapy of surgical infections and protocols for surgical antibiotic prophylaxis were present in 76.6% and 90.8% of hospitals, respectively. In 23.4% and 24.0% of hospitals no surveillance systems for surgical site infections and no monitoring systems of used antimicrobials were implemented. Patient and family involvement in IPC management was considered to be slightly or not important in their hospital by the majority of respondents (65.1%). Awareness of the global burden of AMR among HCWs was considered very important or important factor in raising HCWs awareness of the IPC programs in their hospital. Based on the survey results, the authors developed 15 statements for several questions regarding the prevention and management of infections in surgery. The statements may be the starting point for designing future evidence-based recommendations.

Conclusion: Adequacy of prevention and management of infections in acute care facilities depends on HCWs behaviours and on the organizational characteristics of acute health care facilities to support best practices and promote behavioural change. Patient involvement in the implementation of IPC is still little considered. A debate on how operationalising a fundamental change to IPC, from being solely the HCWs responsibility to one that involves a collaborative relationship between HCWs and patients, should be opened.

Keywords: Cross-sectional survey, Antimicrobial stewardship, Antibiotic prescribing, Antibiotic resistance, Infection prevention and control

Background

Improving patient safety in health care requires a systematic approach to combat antimicrobial resistance (AMR) and prevent and treat infections appropriately. The concepts go hand-in-hand [1]. AMR has emerged as one of the major problems of public health worldwide, resulting in a crisis of global proportions that threatens the modern practices of medicine and animal health, as well as food security [2]. Although a natural phenomenon that occurs as bacteria evolve, human activities have accelerated the pace at which bacteria develop and propagate AMR. The threat of AMR represents one of the most significant patient safety challenges of our time.

Multi-drug-resistant organisms (MDROs) in humans, animals, or the environment may spread between species and from one country to another [2]. Despite the complexity of the problem, health care workers (HCWs) play a crucial role in preventing the emergence and spread of AMR.

Hospitalized patients may have multiple risk factors for AMR acquisition, and acute care facilities are incubators for their development [1]. The intensity of patient care in acute care facilities creates an environment that facilitates both the emergence and transmission of AMR [3]. In these settings, excessive and inappropriate use of antibiotics and poor infection prevention and control (IPC) practices are the two main drivers of AMR. Moreover, despite evidence supporting best practices in preventing and managing infections, evidence-based practices are often underused in routine practice. Surgical infections constitute a global burden of disease. Development of surveillance, infection prevention and control (IPC), and antimicrobial stewardship (AS)s are initial steps forward. Education is critical and should begin early in training, be an active process and be sustained through regular programs [4].

Prevention and management of infections along the surgical pathway should always focus on collaboration among HCWs and sharing knowledge of best practices [5, 6]. Some of the most common clinical conditions that surgeons manage are infectious. Additionally, health care-associated infections (HAIs), such as surgical site infections (SSIs), catheter-associated urinary tract infections (CA-UTIs), and hospital-acquired or ventilator-associated bacterial pneumonia (HABP/VABP), are among the most common complications surgeons face in clinical practice.

IPC is a pivotal component of all health systems, affecting the health and safety of patients. An established culture of safe health care practices can prevent and control the dissemination of pathogens and is crucial for containing the spread of AMR, because every infection prevented equates to one less instance of antibiotic use. Thus, IPC is one of the main pillars of the global framework to reduce AMR [7].

HAIs are the most common adverse events in health care. Although HAIs are common, the global burden remains unknown because of the difficulty in gathering reliable data worldwide. Patients at particular risk of HAIs are those who undergo surgical procedures and patients with medical devices (e.g. central lines, urinary catheters, and ventilators). HAIs result in substantial morbidity and mortality, necessitate additional diagnostic and therapeutic interventions, prolong hospital stay, and generate additional cost. However, the importance of the phenomenon is not yet sufficiently perceived among HCWs, resulting in a poor level of responsiveness when it comes to prevention [6]. Considering that HAIs are often-preventable, HAIs are considered a patient safety issue and an indicator of the quality of patient care [8]. Moreover, many HAIs are caused by MDROs such as methicillin-resistant Staphylococcus aureus (MRSA), vancomycin-resistant Enterococcus (VRE), extendedspectrum beta-lactamase (ESBL)-producing Gram-negative bacilli, or carbapenemase-producing Gram-negative bacilli (CRE). IPC plays a pivotal role by preventing HAIs, assisting with prompt detection of MDROs and promoting compliance with standard and transmission-based precautions. In fact, effective prevention tactics reduce the incidence of MDROs, minimize HAIs, and decrease antibiotic use.

Antibiotics can be life-saving when treating bacterial infections but are often used inappropriately (e.g. drug choice, duration, or dosing). Many HCWs underestimate the burden of AMR in their hospitals, and thus, many antibiotics prescribed are unnecessary or prescribed incorrectly.

By far, the most important reason for inappropriate prescribing practices in hospitals is lack of knowledge, but cultural and social reasons may also play a role. Systematic approaches to optimizing antibiotic use worldwide are now urgently necessary [1].

Antimicrobial stewardship (AS) is a pivotal component of IPC. AS promotes the appropriate use of antibiotics, improving patients' outcomes and decreasing the incidence of infections caused by MDROs. Several studies demonstrated that ASPs significantly reduce the incidence of infections and colonization with MDROs and *Clostridium difficile* infections of hospital inpatients [9]. The best tactical approaches for effective AS programs are not definitively established and are likely to vary based on local culture, policies, routine clinical practice, and probably on resources. Many hospitals remain without formal programs, and those that maintain as programs continue to struggle with gaining acceptance across service lines. Therefore, every hospital worldwide should utilize existing resources to create an effective multidisciplinary AS program. AS' policies should be based on international/national antibiotic prescribing guidelines and tailored to local microbiology and AMR patterns. Based on guidelines and local formulary options promoted by the AS team, facility-specific treatment recommendations can guide clinicians in antibiotic agent selection and duration of therapy. Because physicians are the primary prescribers of antimicrobial agents, education to change attitudes and improve knowledge directed towards physicians are crucial for improving antibiotic prescribing practices.

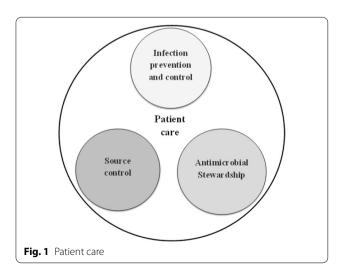
Finally, source control (SC) encompasses all physical measures undertaken to eliminate the source of infection, ideally during the index procedure. As a general principle, every verified source of infection should be controlled as soon as possible. Appropriate SC is of utmost importance in the management of surgical infections. Intra-abdominal infections and soft tissue infections are the types where SC is most feasible and most likely to be impactful, but even then, can be ineffective initially in as many as one-quarter of cases. SC, when effective, reduces the bacterial inoculum and corrects or controls any anatomic derangements to restore normal physiologic function. The urgency of treatment is determined by the affected organ(s), the pace of symptom progression, and the physiologic stability of the patient. Uncontrolled infection may trigger an excessive immune response and dysregulated coagulation; localized infection may evolve progressively into sepsis (including organ failure according to the SEPSIS-3 definitions) or septic shock. Failure of therapy for surgical infections may reflect inadequate antibiotic therapy or failed SC; the latter should prompt consideration of immediate surgical re-intervention to mitigate worsening organ dysfunction, chronic critical illness, or death. If achieved by the index intervention, SC not only improves patients' outcomes but also reduces antibiotic selection pressure by allowing a short course of antibiotic therapy [10, 11]. SC generally involves drainage of abscesses or infected fluid collections (whether by percutaneous or open drainage), debridement of necrotic or infected tissues, and definitive control of the source of contamination [12].

AS, IPC, and SC are strictly interconnected and synergistic. Increased concern about the correct management of infections and increasing incidences of AMR in acute care facilities worldwide make multidisciplinary approaches necessary, reinforcing the concept that each aspect brings a particular contribution to patient care (Fig. 1). Successful prevention and management ensembles depend on HCWs behaviours and the organizational characteristics of acute health care facilities promoting behavioural change. This study was conducted to evaluate the organization of acute care facilities around the world in preventing and managing infections in surgery, to support proposed acute health care facilities' organizational standards.

Methods

We conducted a cross-sectional electronic survey in order to: (1) investigate the organizational characteristics of acute care facilities worldwide in preventing and managing infections in surgery; (2) assess participants' perception regarding ICP measures, antibiotic prescribing practices, and SC; (3) describe awareness about the global burden of AMR and IPC measures; and (4) determine the role of the coronavirus disease 2019 (COVID-19) pandemic on said awareness.

The population target was represented by the HCWs registered in the database of the Global Alliance for Infections in Surgery (GAIS). A total of 1432 HCWs were contacted via e-mail with an invitation letter and a survey link (Google Docs, Alphabet Inc., Mountain View, CA, USA). The survey was open for one month, between May 22, 2021, and June 22, 2021. Three reminders were sent, after 7, 14, and 21 days. The selfadministered questionnaire (Additional File 1) was designed by a multidisciplinary team of investigators (including a surgeon, an epidemiologist, and an infectious disease physician) and was piloted among three physicians for face and content validity. The survey was written in English. Participation was voluntary but not anonymous; however, the confidentiality of respondents and their choices was ensured by de-identifying responses prior to data analysis. No incentives for participation were given. Data were automatically entered into an Excel database (Microsoft Corporation, Redmond, Washington, USA).



Published recommendations for the development and implementation of web-based surveys were applied to the design of our questionnaire [13, 14]. The self-administered questionnaire started with a characterization of the participants' professional profiles, such as country, profession, years of experience, and membership of an IPC team or an AS team. Characteristics about working setting were also collected: type of hospital, hospital inpatient beds, existence and characteristics of the IPC team and the AS team, the existence of IPC measures; implementation and characteristics of local protocols for surgical antibiotic prophylaxis, and for therapy of surgical infections; existence and characteristics of surveillance systems for preventing health care associated infections (HAIs), and for monitoring SSIs; characteristics of laboratory testing; availability of periodic reports on local (AMR) data; availability and characteristics of radiological tools for emergency surgery; availability of a dedicated operating room for emergency surgery; and existence of surgical intensive care unit (ICU).

The questionnaire included 13 questions about participants' perception regarding respect of IPC precautions, antibiotic prescribing practices, and principles of source control in their hospitals. Moreover, existence of teamwork, patient safety, and evidence-based medicine (EBM) culture were surveyed, as well as participants' perception regarding HCWs role, their education and motivation. Finally, the last three questions investigated the participants' awareness of the global burden of AMR, and the role of COVID-19 pandemic in raising awareness about IPC and appropriate antibiotic prescribing practices. Questions about participants' perceptions were ranked with response options from 1 (very unrespected/unimportant/uninvolved/ unaware) to 10 (very respected/important/involved/ aware).

Based on the survey results, the investigators developed 15 statements for several questions regarding the prevention and management of infections in surgery. Agreement on the statements was reached by an Internet-based survey (using Google Docs). Statements were approved with an agreement of \geq 80%. The statements may be the starting point for designing future evidencebased recommendations about infection prevention and management in surgery.

Statistical analysis

Descriptive analysis for categorical variables is presented as frequency and percentage or median with interquartile range (IQR). Data regarding participants' perceptions and awareness were collapsed into four categories as follows: 1–4, not respected/important/involved/aware; 5–6, slightly respected/important/involved/aware; 7–8, respected/important/involved/aware; 9–10, very respected/important/involved/aware. Categorical data were compared by chi-square or Fisher exact tests, as appropriate, using Stata 11 software (StataCorp, College Station, TX, USA). All tests were two-sided; p-values < 0.05 were considered significant.

Results

Baseline data: Coverage, response rate, professional profile, and working setting

Three hundred four respondents from 72 countries returned a questionnaire, with an overall response rate of 21.2%. Participants' professional profiles and working settings are described in Table 1.

IPC and AS teams: characteristics

Two hundred seventy-five (90.4%) participants stated their hospital had a multidisciplinary IPC team; 114 (114/275, 41.5%) declared they were currently team members. The median number of professionals comprising the IPC team was 6 [IQR 4–7]. Furthermore, 209 (68.8%) participants declared their hospital had a multi-disciplinary AS team; 91 (91/209, 43.5%) stated they were currently team members. The median number of professionals comprising the AST was 5 [IQR 3–7].

In 204 hospitals (67.1%), both the IPC and AS teams were present, whereas, in 28 hospitals, no such teams were reported (9.2%). Two hundred forty-two (79.6%) participants declared to have at least one surgeon with interest or skills in surgical infections within their hospital. A surgeon with interest or skills in surgical infections within their hospital. A surgeon with interest or skills in surgical infections was significantly less likely to be present in hospitals with < 100 inpatient beds (50.0%, p=0.018) compared to hospitals with a larger number of inpatient beds (80.6%). Moreover, a surgeon with interest or skills in surgical infections was significantly less likely to be part of the IPC team in hospitals with < 100 inpatient beds (10.0%, p=0.003) compared to larger hospitals (51.3%).

Implementation of hygiene procedures, local protocols, and surveillance or monitoring systems

Local protocols for antimicrobial therapy of surgical infections were present in 233 hospitals (76.6%) (Table 2). Two hundred (200/233, 85.8%) survey participants declared the protocol for antimicrobial therapy included interventions to reduce duration of therapy, and 186 (186/233, 79.8%) stated the protocol advocated for alternative dosing tactics based on pharmacokinetic and pharmacodynamic principles. Furthermore, 211 (211/254, 83.1%) participants stated all hospital wards to have local protocols that included discontinuation of prophylaxis in the post-operative period. A surgical antibiotic

Table 1 Participants' professional profile and working setting(304 participants)

Characteristics	N (%)
WHO Region classification	
European Region	198 (65.1)
Region of the Americas	29 (9.5)
South-East Asia Region	25 (8.2)
Easter Mediterranean Region	23 (7.6)
Africa Region	20 (6.6)
Western Pacific Region	9 (3.0)
Profession	
Surgeon	216 (71.1)
Infection diseases specialist	29 (9.5)
Infection control specialist	16 (5.3)
Intensivist or anaesthesiologist	14 (4.6)
Microbiologist	11 (3.6)
Epidemiologist or PH specialist	9 (3.0)
Other profession	9 (3.0)
Years of experience	
Less than 5 years	56 (18.4)
5-10 years	62 (20.4)
11–15 years	54 (17.8)
16-20 years	38 (12.5)
More than 20 years	94 (30.9)
Type of hospital	
University hospital	190 (62.5)
Community teaching hospital	62 (20.4)
Community hospital	43 (14.1)
Other	9 (3.0)
Hospital setting	
Urban	272 (89.5)
Suburban	25 (8.2)
Rural	7 (2.3)
Hospital inpatient beds	
<u>≤</u> 100	10 (3.3)
101–500	109 (35.9)
501-1000	106 (34.9)
≥1000	79 (26.0)

WHO World Health Organization, PH public health

prophylaxis protocol was significantly less likely to be implemented in hospitals < 100 inpatient beds compared with hospitals with a larger number of inpatient beds (60.0% vs. 91.8%, p < 0.001). No other statistically significant differences in implementation of local protocols and surveillance or monitoring systems were found as defined by World Health Organization (WHO, Geneva, Switzerland) region classification or work settings.

Other hospital characteristics

Two hundred nineteen participants (72.0%) declared their hospitals to have systems for rapid laboratory testing, 279 (91.8%) had 24-h computed tomography capability, 201 (66.1%) had 24-h interventional radiology capability, 250 (82.2%) had dedicated operating room facilities for emergency surgery, and 247 (81.2%) had a surgical ICU.

Participants' perception of respect of basic measures in their hospital

The majority of participants (244, 80.3%) stated that basic IPC measures are very respected or respected in their hospitals, whereas 99 (32.6%) declared basic antibiotic prescribing practices are slightly or not respected in their hospitals (Table 3). Basic antibiotic prescribing practices were more respected in hospitals with AS teams (75.6% vs. 49.5% p < 0.001), and in hospitals with implemented protocols for antimicrobial therapy of surgical infections (74.6% vs. 38.3%, p < 0.001).

Participants' perceptions of importance of teamwork, patient safety, and EBM culture in their hospitals

The majority of participants stated the culture of teamwork (186, 61.2%), patient safety culture (203, 66.8%), and culture of EBM (199, 65.5%) are considered very important or important in their hospitals (Fig. 2). Greater importance was ascribed to teamwork culture (68.9% vs. 44.2%, p < 0.001), patient safety culture (71.8% vs. 55.8%, p = 0.006), and EBM culture (74.2% vs. 46.3%, p < 0.001) by respondents working in hospitals with an AS team.

Participants' perceptions of the importance of HCWs and patients' and families' roles in their hospital

HCWs participation in IPC was considered very important or important by 181 (59.5%) of respondents (Table 4). In hospitals with less than 100 inpatient beds, HCWs involvement in IPC was significantly more important (90.0% vs. 58.5%, p=0.046) compared to hospitals with a larger number of inpatient beds. Furthermore, greater HCWs involvement in IPC was observed among respondents working in hospitals with IPC teams (62.2% vs. 34.5%, p=0.004) and AS teams (67.0% vs. 43.2%, p<0.001.

Patient and family involvement in IPC management was considered to be slightly or not important in their own hospital by the majority of respondents (198, 65.1%), and greater participation of loved ones was detected among respondents working in hospitals with IPC teams (37.1% vs. 13.8%, p=0.012) and AS teams (40.7% vs. 22.1%, p=0.002).

Table 2 Implementation of hygiene procedures, local protocols, and surveillance or monitoring systems (304 participants)

Implementation of hygiene procedures, local protocols, and surveillance or monitoring systems	All hospital wards [n (%)]	Some hospital wards [n (%)]	No hospital wards [<i>n</i> (%)]
HWDs of alcohol-based hand rub at the POC	273 (89.0)	28 (9.2)	3 (1.0)
Alcohol-based solutions for surgical site preparation	209 (68.7)	37 (12.2)	58 (19.1)
Protocol on prevention of specific HAIs	261 (85.9)	24 (7.9)	19 (6.2)
Protocol for surgical antibiotic prophylaxis	254 (83.6)	22 (7.2)	28 (9.2)
Protocol for AMT for surgical infections	233 (76.6)	0	71 (23.4)
Surveillance systems for SSIs	188 (61.8)	45 (14.8)	71 (23.4)
Monitoring systems of used antimicrobials	155 (51.0)	76 (25.0)	73 (24.0)
Systematic reports about AMR data	178 (58.5)	58 (19.1)	68 (22.4)

HWDs hand wash dispensers, POC point of care, HAIs health care associated infections, AMT antimicrobial therapy, SSIs surgical site infections, AMR antimicrobial resistance

 Table 3
 Participants' perception of respect of basic measures in their hospital

Questions	Very respected [<i>n</i> (%)]	Respected [<i>n</i> (%)]	Slightly respected [<i>n</i> (%)]	Not respected [n (%)]
How much are basic infection prevention and control precautions respected in your hospital?	120 (39.5)	124 (40.8)	48 (15.8)	12 (3.9)
How much are basic antibiotic prescribing practices respected in your hospital?	81 (26.6)	124 (40.8)	71 (23.4)	28 (9.2)
How much are basic principles of source control respected in your hospital?	120 (39.5)	110 (36.2)	54 (17.8)	20 (6.5)

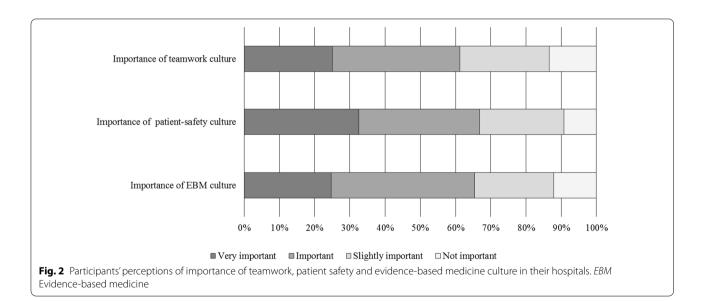


Table 4	Participants' perceptions	of the involvement of	of HCWs and patients' and	families' roles in their hospital

Questions	Very involved [<i>n</i> (%)]	Involved [<i>n</i> (%)]	Slightly involved [<i>n</i> (%)]	Not involved [<i>n</i> (%)]
How much are health care workers involved in infection risk in your hospital?	87 (28.6)	94 (30.9)	75 (24.7)	48 (15.8)
How much are patients and families involved to help and support the journey to safer infections management in your hospital?	29 (9.6)	77 (25.3)	94 (30.9)	104 (34.2)

Participants' perceptions about education and motivation in their hospitals

Respectively, 172 (56.6%) and 180 (59.2%) participants stated the contribution of education and motivation of HCWs to the design and delivery of safe systems for infections management was very important or important in their hospital. A greater importance (very important or important) about education of HCWs was significantly more likely to be present in hospitals with an AS team compared to hospitals without (39.0% vs, 64.6%, p < 0.001). Similarly, greater importance (very important or important) ascribed to motivation of HCW was significantly more likely to be present in hospitals with an AS team compared to hospitals without (48.4% vs. 64.1%, p = 0.010).

Participants' awareness about global burden of AMR in their hospitals

Over half of the surveyed participants (166, 54.6%) stated the awareness of the global burden of AMR was very widespread or widespread among health care workers in their own hospitals. Specifically, greater awareness of the global burden of AMR (very important or important) was observed among participants working in hospitals with implemented SSI surveillance systems (63.1% vs. 26.8%, p < 0.001), monitored antimicrobial use (62.8% vs. 28.8%, p < 0.001), and reports about AMR data (63.1% vs. 25.0%, p < 0.001).

Participants' perception of the role of COVID-19 pandemic

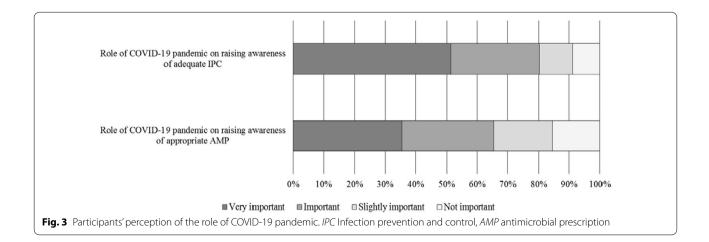
The COVID-19 pandemic was considered by 244 (80.3%) respondents as a very important or important factor in raising HCWs awareness of the IPC programs in their own hospital, and by 199 (65.5%) in increasing consciousness regarding appropriate antibiotic prescribing (Fig. 3). No statistically significant differences in these perceptions were found according to the WHO region

classification, the work setting, or the professional profile. Nonetheless, HCWs working in hospitals with multidisciplinary AS teams declared that the COVID-19 pandemic had a very important or important role in raising their awareness both on adequate IPC (85.2% vs. 69.5%, p=0.001), and on appropriate antibiotic prescribing (71.3% vs. 52.6%, p=0.001).

Discussion

The primary goal of IPC programs is to prevent the acquisition and dissemination of HAIs within health care facilities. IPC programs should always include policies, procedures, and activities designed to prevent or reduce the spread of HAIs within health care facilities. Different hospital disciplines are typically involved in IPC programs, making collaboration and teamwork essential. IPC teams are effective in improving patients' clinical outcomes, and cost-effective in providing important cost savings [15]. Raising awareness of IPC measures to stakeholders is a crucial factor in changing behaviour. The data of our survey demonstrated that the median number of professionals comprising the IPC team was 6 [IQR 4–7], including microbiologists (72.4%), infectious diseases specialists (70.2%), nurses (68.4%), hospital pharmacists or pharmacologists (67.6%), surgeons (56,7%), infection control specialists (56.4%), intensivists or anaesthesiologists (48.7%), hospital administrators (45.8%), epidemiologists (38.9%), public health specialists (30.2%), and emergency medicine specialists (18.2%).

Preventing SSIs is a priority for all surgical departments around the world. Bacteria are becoming increasingly resistant to antibiotics. SSIs are among the most common HAIs, making SSI prevention especially important. SSIs are associated with longer post-operative hospital stays, and higher attributable morbidity and mortality. SSIs prevention requires integrating a range of measures before, during, and after surgery. Both the WHO and the



U.S. Centers for Disease Control and Prevention (CDC) have published guidelines for preventing SSIs [16-18]. The 2016 WHO Global guidelines for preventing SSIs are evidence-based, including systematic reviews presenting additional information supporting actions to improve practice [17, 18]. The guidelines include 13 recommendations for the pre-operative period and 16 for preventing infections during and after surgery, ranging from simple precautions such as ensuring that patients bathe or shower before surgery, effective skin disinfection for patients and surgical teams, guidance on when and for how long to use prophylactic antibiotics, and which sutures to use. According to the WHO Global guidelines, the use of alcohol-based solutions for the surgical site preparation is a strong recommendation and may be considered an important process indicator for SSIs prevention. In our survey, 68.7% of participants stated that alcohol-based solutions for surgical site preparation were used in all wards, while 12.2% in some wards, and 19.1% stated that alcohol-based solutions were not used.

The availability of guidelines is essential to provide a robust framework to support good clinical practice [17, 18]. Guidelines for the prevention of HAIs, including SSIs, have been published in recent years. Despite the clear evidence, compliance is uniformly poor, and significant difficulties arise when introducing evidence and clinical guidelines into routine daily practice.

Notably, guidelines alone are not sufficient to ensure adoption and the implementation of their principles and findings. Local adaptation is a prerequisite for successful guideline adoption and adherence. One way to engage HCWs in guideline development and implementation is to translate recommendations into a protocol or pathway that specifies and coordinates responsibilities for particular actions and timing among multidisciplinary team members in an acute care facility. Surveillance and outcomes assessment are crucial to monitor adherence with guideline recommendations. The results of our survey demonstrated that a protocol on HAIs prevention was in place in all hospital wards in the vast majority of acute facilities (85.9%), and only in 6.2% a protocol on HAIs prevention was not in place.

Hand hygiene is an important indicator of safety and quality of care in any health care setting. There is substantial evidence demonstrating the correlation between good hand hygiene practices and low HAI rates [19]. Failure to perform appropriate hand hygiene is considered the leading cause of HAIs and the spread of MDRO and has been recognized as an important contributor to outbreaks. There is convincing evidence that improved hand hygiene through multimodal implementation tactics can reduce HAI rates. In addition, several studies showed a sustained decrease in the incidence of MDRO isolates and patient colonization following the implementation of improved hand hygiene [19]. The point of care may be the starting point for an implementation program for hand hygiene, but an effective program of hand hygiene functions facility-wide with the participation of all HCWs. Most participants (89%) stated that hand washes dispensers of alcohol-based hand rub at the point of care were in place.

It is widely acknowledged that surveillance systems allow the evaluation of the local burden of HAIs and AMR and contribute to the early detection of HAIs and new patterns of AMR, including the identification of clusters and outbreaks. HAI surveillance is a challenging task as well because it requires particular expertise to analyse and assess epidemiologic data as to its quality and interpretation to tailor intervention and prevention measures. In our survey, participants stated that surveillance systems for SSIs were in place in all wards in 61.8% of acute care facilities, while in 23.4% were not in place. Systematic reports about AMR data were in place in all wards in 58.5% of acute care facilities, while in 22.4% were not in place.

AS programs have been promoted to optimize antimicrobial usage and patient outcomes and reduce the prevalence of AMR. However, the best tactics for an AS program are not definitively established and identifying optimal efforts to impact system change has been challenging. As programs are likely to vary based on local culture, available antibiograms, policy and routine clinical practice, and probably on resources [1]. Many hospitals remain without formal programs, and those that do continue to struggle to gain acceptance. Restriction of prescribing may be effective at controlling use but raises issues of prescriber autonomy and requires a large commitment of resources, including personnel. Multidisciplinary collaboration within health systems is mandatory to ensure that prophylactic, empiric, and directed use of antimicrobial agents results in optimal patient outcomes in the current era of AMR.

Every hospital worldwide should utilize existing resources to create an effective multidisciplinary team for AS [20]. Preferred aspects of AS programs include comprehensive collaboration among various specialties within a health care institution. The AS program is generally coordinated by infectious diseases specialists, whether physicians or pharmacists. Pharmacists with advanced training or longstanding clinical experience in infectious diseases should be key participants in the design and implementation of AS interventions. Infection control specialists and hospital epidemiologists should coordinate efforts to monitor and prevent HAIs and analyse and report "real-time" data to prevent infections, reduce antimicrobial use, and minimize the spread of AMR. Microbiologists should actively guide the proper use of tests and the flow of laboratory results, including periodic reports on AMR data within the facility, so as to allow the multidisciplinary team to determine the ongoing burden of AMR in the hospital. Moreover, timely and accurate reporting of antimicrobial susceptibility test results allows de-escalation to more appropriate targeted therapy and may help reduce broad-spectrum antimicrobial use.

Surgeons with expertise in surgical infections and surgical anatomy, when involved in AS programs, may audit antibiotic prescriptions, provide feedback to the prescribers, integrate best practices of antimicrobial use among surgeons, and act as champions among colleagues. Intensivists have a crucial role in treating MDROs of critically ill patients and thus are at the forefront of successful AS programs. Nurses are crucial for maintaining patient safety and monitoring the consequences of antimicrobial therapy. The engagement of hospital administration is a key factor for both developing and sustaining of AS programs. Without adequate support from hospital administration (AS programs do not generate revenue), programs will be inadequate or inconsistent.

In our survey 68.8% of participants stated that their hospital had a multidisciplinary AS team; 43.5% of respondents stated they were currently members of it. The median number of professionals working inside the AST was 5 [IQR 3–7], mainly represented by infectious diseases specialists, microbiologists, hospital pharmacists or pharmacologists, and infection control specialists.

Especially in resource-poor-settings, the IPC and AS teams can optimize bidirectional communication and collaborate in sharing resources and personnel. Data review, monitoring and reporting, and interventions such as audit and feedback and education are integral processes to both AS and IPC. Integrating these activities can make for more efficient workflow for both programs.

AS policies should be based on international and national antibiotic guidelines and tailored to local microbiology and AMR patterns. Based on the guidelines and local formulary options promoted by the AS team, facility-specific treatment recommendations can guide clinicians in antibiotic selection and duration of therapy. Standardizing and monitoring a shared protocol of surgical antibiotic prophylaxis is a logical first step in developing an AS program.

Local protocols for antimicrobial therapy of surgical infections were present in the majority of the hospitals (76.6%). Most participants (85.8%) declared the protocol for antimicrobial therapy included interventions to reduce the duration of therapy, while 79.8% stated the protocol advocated for alternative dosing tactics based on pharmacokinetic and pharmacodynamic principles.

It is important to observe that 83.1% of participants stated all hospital wards have local protocols that included discontinuation of prophylaxis in the postoperative period. A surgical antibiotic prophylaxis protocol was significantly less likely to be implemented in hospitals with < 100 inpatient beds compared with hospitals with a larger number of inpatient beds (60.0% vs. 91.8%, p < 0.001).

Pharmacy's contribution to AS programs has evolved substantially during the twenty-first century. Although infectious diseases specialist physicians and microbiologists have been responsible conventionally for providing advice on clinical management of infected patients, many pharmacists in clinical practice have now established roles complementing the expertise in multidisciplinary antimicrobial stewardship teams. Pharmacists' responsibilities for AS include promoting the optimal use of antimicrobial agents. Typical interventions include patient-specific recommendations on optimization or de-escalation of antimicrobial therapy; and implementation of policies, education, therapeutic drug monitoring, and participation in AS ward rounds. Antibiotics are prescribed in up to one-third of hospital inpatients, often inappropriately, and more than two-third of critically ill patients are on antibiotics at any given time during hospitalization. Antibiotic use is one of the most direct and important parameters to assess the impact that an AS program has on a hospital and its patient population [21], although AMR and clinical outcomes are also important measures. Antimicrobial use (consumption) is a commonly used measures and is described by defined daily dose (DDD) or days of therapy (DOT), usually normalized per 1000 patient-days. The results of the survey demonstrated that monitoring systems of used antimicrobials were in place in all wards in just over half of acute care facilities.

Some of the most common clinical conditions that surgeons manage are infectious in nature. Additionally, HAIs such as SSIs, CA-UTIs, and HABP/VABP are among the most common complications surgeons face in clinical practice. Therefore, compliance with IPC measures and AS practices is integral to good clinical practice. However, both IPC and AS practices among surgeons are often inadequate. Surgeons are at the forefront in preventing infections in that they are responsible for many health care processes that impact the risk of HAIs and their prevention. Surgeons are also at the forefront of infection management of surgical patients, achieving prompt source control and providing adequate antibiotic therapy. In this context, surgeons' participation in multidisciplinary efforts to improve surgical quality is crucial, including efforts to increase the evidence base [22, 23].

Increasing knowledge alone may be insufficient and ineffective unless education is continuous and interactive, including discussions of evidence, achievement of local consensus, and peer feedback on performance. Identifying a local opinion leader "champion" is important to facilitate integration of best clinical practices and encourage colleagues to change behaviours. Surgeon champions may provide feedback to prescribers and lead by implementing change personally, interacting directly with the AS team and the IPC team. The majority of participants stated to have at least one surgeon with an interest or skills in surgical infections within their hospital department. A surgeon with an interest or skills in surgical infections was significantly less likely to be present in hospitals with less than 100 inpatient beds (50.0%, p = 0.018) compared to hospitals with a larger number of inpatient beds (80.6%). Moreover, a surgeon with an interest or skills in surgical infections was significantly less likely to be part of the IPC team in hospitals with less than 100 inpatient beds (10.0%, p = 0.003) compared to larger hospitals (51.3%).

Appropriate SC is of utmost importance in managing complicated intra-abdominal infections and soft-tissue infections, Furthermore, adequate SC can also shorten the course of antibiotic therapy. The adequacy of SC is unrelated to appropriate antibiotic administration. Although each is an independent predictor of mortality, antibiotic therapy may have no effect without adequate SC. The level of urgency of treatment is determined by the affected organ(s), the relative speed at which clinical symptoms progress, and the underlying physiological stability of the patient. The challenges of multiple patients requiring emergency surgery or of limited resource availability highlight the importance of triage patients according to anatomic diagnosis and physiologic state. An expedient diagnosis of infection that requires emergent source control is crucial for patients with sepsis or septic shock; the source control intervention must be implemented as soon thereafter as is medically and logistically practical. Delays of as little 6 h have been associated with increased mortality [24-26]. Two hundred fifty (250/304 82.2%) participants stated that a dedicated operating room for emergency surgery was available 24 h a day.

Education spans all domains of health service delivery and is relevant to all health care workers, ranging from frontline workers to administrative management. Education of all health professionals in preventing and managing infections should begin at the undergraduate level and be supplemented with further training throughout the postgraduate years. Hospitals are responsible for educating clinical staff about IPC programs. According to available resources, education programs such as academic detailing, consensus building, and educational workshops should be implemented in each hospital worldwide.

Respectively 56.6% and 59.2% of participants stated the contribution of education and motivation of HCWs to the design and delivery of safe systems for infections management was very important or important in their hospital. A greater importance about the education of HCWs was significantly more likely to be present in hospitals with an AS team (64.6%, p <0.001) compared to hospitals without (39.0%).

Effective teamwork in health care delivery can have an immediate and positive impact on patient safety. Health care teams that communicate effectively reduce the potential for human error, resulting in enhanced patient safety and improved clinical performance. Implementation research has demonstrated that best practice interventions are most effective when applied by teams that support the translation of evidence and guideline recommendations into practice, intending to change HCW behaviour. The majority of participants stated the culture of teamwork was considered very important or important in their hospitals. Patient safety is a crucial component of health care quality and is related to preventing and managing infections. Patient safety is a serious global public health issue that is defined as the prevention of harm to patients, with an emphasis on a culture of safety that involves health care professionals, organizations, and patients in a collaborative system of care delivery that prevents errors and learns from errors that do occur. In our survey, most participants stated that the culture of patient safety was very important or important in their hospitals.

Finally, many authors highlighted the need to increase patient involvement in IPC implementation in health care settings. Patient involvement in IPC may ensure a more patient-centred health care prioritising their needs and empowering them to take control of their own IPC [27, 28]. Patients and family involvement in IPC management was considered to be slightly or not important in their own hospital by the majority of respondents (65.1%). Although the low importance among respondents of patient involvement in IPC, both patients and HCWs should jointly advocate for a culture of patient involvement in reducing the burden of HAIs [27]. It would require changes to the organisational cultural model in which HCWs tend to control their organisation and also play an "authoritarian" role over patients [28]. The required cultural changes should imply a reversion in the relation between HCWs and patients and the need to put patients in a responsible and protagonist role as experts in their own care and IPC, rather than being passive participants and observers of HCWs' behaviours.

This study has several limitations: a response rate of just 21.2% should be considered a response bias, and it is possible that non-participating HCWs may have been less interested in surgical infections than the participants and therefore it is possible that results are biased towards a better picture than it actually is. According to specialty, no stratification or sampling was pre-planned to ensure that all stakeholders were adequately represented and the questionnaire was self-reported. The major strength of the study is its multinational (global) and multidisciplinary approach, to our best knowledge the first in this setting. Thus, our survey provides a benchmark to all interested stakeholders; it can be repeated over time to explore if better uniformity on a global platform of health care environments would develop in the future, and may be used to build consensus around the best practices in the field of prevention and management of surgical infections a future project.

Conclusions

Adequacy of prevention and management of infections depends on both HCWs behaviours and organizational characteristics of acute health care facilities to support best practices and promote behavioural change. Patient involvement in the implementation of IPC is still little considered. A debate on how operationalising a fundamental change to IPC, from being solely the HCWs responsibility to one that involves a collaborative relationship between HCWs and patients, should be opened.

Based on the survey results, the authors shared 15 strongly suggested statements regarding the principal questions surrounding the prevention and management of infections in surgery that may be the starting point for future evidence-based recommendations.

- 1. An IPC program should be in place in each acute care facility around the world. It should be led by professionals trained in and dedicated to IPC; however, it should also include allied health care workers who are directly involved in infection prevention measures in their areas of clinical expertise (208 responses: agreement 98.1%).
- Each acute health care facility around the world should implement, according to the available resources, measures aimed at reducing the risk of surgical site infections (SSIs) before, during, and after surgery (208 responses: Agreement 100%).
- 3. A local adaptation of evidence-based guidelines for the prevention of HAIs, according to available resources, should be developed and implemented in each acute health care facility around the world. The education and training of health care workers on the recommendations and the monitoring of

- 4. Hand hygiene is the cornerstone of IPC. When optimally performed, hand hygiene reduces HAIs and the spread of AMR. Poor compliance with hand hygiene practices remains a challenge for IPC practitioners all over the world. Hand hygiene should be guaranteed at the point of care in each acute health care facility worldwide, according to the available resources (208 responses: Agreement 100%).
- 5. Facility-based HAI surveillance, including AMR surveillance, should be performed to guide interventions and detect outbreaks, according to available resources. The collection and analysis of monitoring data should serve to identify vulnerabilities in the system, and serve as the basis for organizational improvement and risk reduction. Timely feedback of results to HCWs should be provided (208 responses: agreement 97.6%).
- 6. According to the available resources, an antimicrobial stewardship program should be in place in each acute health care facility worldwide. It should be led by professionals trained in antimicrobial stewardship; however, it should also include allied health care workers directly involved in prescribing antibiotics in daily clinical practice (208 responses: Agreement 98.6%).
- 7. Local adaptation of evidence-based guidelines for appropriate antibiotic prescribing practices, according to local epidemiology and according to the available resources, should be developed and implemented in each acute health care facility around the world. The education and training of relevant health care workers on these guidelines and monitoring of adherence with their recommendations should be undertaken to achieve successful implementation (208 responses: Agreement 99.5%).
- Monitoring of antibiotic utilization along with antimicrobial resistance surveillance data and clinical outcome measures should be performed regularly (e.g. every three to six months), with results provided to all antibiotic stewardship program team members for review (208 responses: Agreement 97.1%).
- 9. Every surgeon should have a basic understanding of need for and approaches to preventing and managing infections. However, surgeons with special interest and knowledge in surgical infections should be incorporated into the infection control and antimicrobial stewardship teams and recog-

nized as "champions" (208 responses: Agreement 95.2%).

- Capability of performing source control procedures to treat surgical infections, including dedicated operating rooms, should be available 24 h a day in each acute health care facility around the world, in order to avoid unnecessary delays in treating timedependent infections (208 responses: Agreement 95.7%).
- 11. Education in preventing and managing infections in surgery, by utilizing team- and task-based tactics, should be available for all health care workers in every acute health care facility around the world (208 responses: Agreement 99.5%).
- 12. Implementation of team work activities to improve clinical practices in preventing and managing infections in surgery are suggested for every acute health care facility around the world (208 responses: Agreement 98.6%).
- 13. A culture emphasizing patient safety should be a strategic goal of every acute health care facility around the world (208 responses: Agreement 99.5%).
- 14. According to the available resources, protocols for triage of patients requiring emergency surgery for surgical infections should be implemented in each acute health care facility around the world (208 responses: Agreement 97.6%).
- 15. Each acute health care facility around the world should organize local initiatives to improve sepsisrelated mortality. These include hospital-based programs for sepsis prevention, early detection, and delivery of early treatment. As part of a hospital-wide program on sepsis, a dedicated "sepsis team" to evaluate patients with sepsis and septic shock may favourably influence outcomes (208 responses: Agreement 91.8%).

Abbreviations

AMR: Antimicrobial resistance; AS: Antimicrobial stewardship; HAIs: Health care-associated infections; HCWs: Health care workers; IPC: Infection prevention and control; MDROs: Multidrug resistant organism; SC: Source control; SSIs: Surgical site infections.

Supplementary Information

The online version contains supplementary material available at https://doi. org/10.1186/s13017-022-00420-4.

Additional file 1. Questionnaire.

Acknowledgements Not applicable.

Authors' contributions

MS designed the study and wrote the first draft of the manuscript. FML performed the statistical analysis. All authors read and approved the final manuscript.

Funding

None.

Availability of data and materials

Not applicable.

Declarations

Ethics approval and consent to participate Not applicable.

Consent for publication

Not applicable.

Competing interests

The authors declare that they have no competing interests.

Author details

¹Department of Surgery, Macerata Hospital, Macerata, Italy. ²Global Alliance for Infections in Surgery, Macerata, Italy. ³General, Emergency and Trauma Surgery Department, Pisa University Hospital, Pisa, Italy.⁴Comparative Effectiveness and Clinical Outcomes Research Center, Riverside University Health System Medical Center, Riverside, USA. ⁵Department of Surgery, College of Medicine and Health Sciences, UAE University, Al-Ain, United Arab Emirates. ⁶Department of Surgery, Fondazione IRCCS Policlinico San Matteo, University of Pavia, Pavia, Italy.⁷Department of Internal Medicine, University of South Carolina School of Medicine, Columbia, USA. ⁸Department of Microbiology, Chitwan Medical College and Teaching Hospital, Bharatpur, Chitwan, Nepal. ⁹Department of Surgery, Weill Cornell Medicine, New York, USA. ¹⁰Department of Surgery, University Hospital, Santiago de Compostela, Spain. ¹¹Department of General and Emergency Surgery, Milano-Bicocca University, School of Medicine and Surgery, Milan, Italy. ¹²MetroHealth Medical Center, Case Western Reserve University, Cleveland, OH, USA. ¹³Department of Surgery, University of Washington, Seattle, USA. ¹⁴Department of Surgery, Northwestern University Feinberg School of Medicine, Chicago, USA. ¹⁵Surgical Endocrine Head and Neck Unit, Department of General Surgery, Parc Tauli, Hospital Universitari, Sabadell, Spain. ¹⁶Trauma and Burn Service, Department of Surgery, University of KwaZulu-Natal, Durban, South Africa. ¹⁷Department of Surgery, University Hospital of Giessen, Giessen, Germany. ¹⁸Abdominal Surgery, Helsinki University Hospital and University of Helsinki, Helsinki, Finland. ¹⁹Department of Surgical Disciplines, Immanuel Kant Baltic Federal University, Regional Clinic Hospital, Kaliningrad, Russia.²⁰Department of Surgery, BDS Post-Graduate Institute of Medical Sciences, Rohtak, India. ²¹Surgical Critical Care, Department of Anesthesia, Hospital Valdecilla, Santander, Spain. ²²Department of Surgery, Washington University in Saint Louis, Saint Louis, USA. ²³Research and Innovation Center, King Saud Medical City, College of Medicine, Alfaisal University, Riyadh, Kingdom of Saudi Arabia. ²⁴General, Acute Care, Abdominal Wall Reconstruction, and Trauma Surgery, Foothills Medical Centre, Calgary, Canada.²⁵Antimicrobial Stewardship Program, Bolzano Central Hospital, Bolzano, Italy.²⁶Department of Emergency Surgery, Cagliari University Hospital "D. Casula", AOU Cagliari, Cagliari, Italy. ²⁷Department of Surgery, Anadolu Medical Center, Kocaeli, Turkey. ²⁸General Surgery, UMHAT St George Plovdiv, RIMU/Research Institute at Medical University of Plovdiv, Plovdiv, Bulgaria. ²⁹Department of Surgery, Homer Stryker, M.D., School of Medicine, Western Michigan University, Kalamazoo, USA. ³⁰Infectious Diseases Unit, IRCCS Azienda Ospedaliero Universitaria di Bologna, Bologna, Italy. ³¹State Key Laboratory for Diagnosis and Treatment of Infectious Diseases, The First Affiliated Hospital, School of Medicine, Zhejiang University, Hangzhou, China. ³²Department of Surgery, Zliten Medical Center, Zliten, Libya. ³³Department of Surgery, University of Zinder, Zinder, Niger. ³⁴Department of Surgery, TSMU First University Clinic, Tbilisi, Georgia. ³⁵Department of Surgery, Sakarya University Educational and Research Hospital, Sakarya, Turkey. ³⁶Department of Surgery, Circolo Hospital and Macchi Foundation, Varese, Italy. ³⁷Department of Surgery and Transplantation, Virgen de La Arrixaca University Hospital, El Palmar, Spain.

³⁸Infectious Diseases Unit, Hospital Santo Tomás, Panama City, Panama. ³⁹Emergency Surgery Unit, AOU San Giovanni di Dio e Ruggi d'Aragona, University of Salerno, Salerno, Italy.⁴⁰Department of Surgery, UMHAT Eurohospital Plovdiv, RIMU/Research Institute at Medical University of Plovdiv, Plovdiv, Bulgaria.⁴¹Department of Surgery, University of Health Sciences Tepecik Training and Research Hospital, Izmir, Turkey. ⁴²Department of Trauma and Acute Care Surgery, Mansoura University Hospital, Mansoura University, Mansoura, Egypt. ⁴³Second Department of Surgery, IASO General Hospital, Athens, Greece. ⁴⁴Department of Surgery, Maulana Azad Medical College, New Delhi, India.⁴⁵Department of Surgery, Hadassah Hebrew University Medical Center, Jerusalem, Israel. ⁴⁶Department of Surgery, Department of Surgery, Bizerte Hospital, Tunis El Manar University, Tunis, Tunisia. ⁴⁷Department of Surgery, Dirghayu Pokhara Hospital, Pokhara, Nepal.⁴⁸Department of Anesthesiology and Intensive Care, Privolzhskiy District Medical Center, Nizhny Novgorod, Russia.⁴⁹HAIs Control Committee, HASSAN II University Hospital Fez, Fez, Morocco. ⁵⁰Department of Surgery, Rambam Health Care Campus, Haifa, Israel. ⁵¹Department of Surgery, ASST Valtellina e Alto Lario, Sondrio Hospital, Sondrio, Italy. ⁵²Clinique Mutualiste de La Porte de L'Orient, Lorient, France. 53 Medical and Surgical Sciences Department, Fondazione Policlinico Universitario "A. Gemelli" IRCCS, Rome, Italy. 54 Medical Directorate, Arcispedale Santa Maria Nuova Hospital, Local Health Authority-IRCSS of Reggio Emilia, Reggio Emilia, Italy. ⁵⁵Department of Pharmacology and Clinical Pharmacology, Christian Medical College, Vellore, India. ⁵⁶Department of Surgery, Ospedale San Giovanni di Dio, Azienda Sanitaria Provinciale, Crotone, Italy. ⁵⁷Department of Surgery, PO Santissima Trinità ASSL Cagliari, Cagliari, Italy. 58 Faculty of Medicine, University Transilvania of Brasov, Brasov, Romania. ⁵⁹Pathophysiology Department, George Emil Palade University of Medicine, Pharmacy, Sciences and Technology, George Emil Palade of Targu Mures, Targu Mures, Romania. ⁶⁰Department of Surgery, Ospedale G. Da Saliceto, AUSL Piacenza, Piacenza, Italy.⁶¹Unit of Microbiology, Betania Hospital, Naples, Italy.⁶²Department of Surgery, Tianjin Nankai Hospital, Nankai Clinical School of Medicine, Tianjin Medical University, Tianjin, China. ⁶³Department of Infectious and Tropical Diseases, Jagiellonian University Medical College, Krakaw, Poland. ⁶⁴Department of Surgery, Forlì Morgagni-Pierantoni Hospital, AUSL Romagna, Forlì, Italy.⁶⁵Department of Surgery, Royal Infirmary of Edinburgh, Edinburgh, UK. ⁶⁶Department of Surgery, University of Health Sciences, Adana City Training and Research Hospital, Adana, Turkey. ⁶⁷Emergency and Metabolic Minimally Invasive Surgery, Poissy-Saint-Germain-en-Laye Hospital, Yvelines, France. 68 Department of Surgery, University Clinical Center Tuzla, Tuzla, Bosnia and Herzegovina. ⁶⁹Department of Surgery, Kipshidze Central University Hospital, Tbilisi, Georgia. ⁷⁰Department of Surgery, General Hospital Novi Pazar, Novi Pazar, Serbia. ⁷¹Department of Pharmacy Practice, National Institute of Pharmaceutical Education and Research (NIPER), Hajipur, Bihar, India. ⁷²Clinical Department of Medical, Surgical and Health Sciences, Trieste University, Trieste, Italy. ⁷³Department of Surgical Diseases, University Hospital "Prof. Dr. Stoyan Kirkovich", Stara Zagora, Bulgaria. ⁷⁴Department of Surgery, University of Medicine of Tirana, Tirana, Albania.⁷⁵Division of Vascular and Endovascular Surgery, Cardiovascular Department, University Hospital of Trieste, Trieste, Italy. ⁷⁶Clinical Infectious Diseases Hospital, Ovidius University, Constanta, Romania. ⁷⁷Epidemiology Unit, National Public Health Laboratory, Khartoum, Sudan. ⁷⁸Department of Surgery, Carol Davila University of Medicine and Pharmacy, Bucharest, Romania.⁷⁹Dipartimento Di Scienze Di Laboratorio E Infettivologiche, Fondazione Policlinico Gemelli IRCCS, Rome, Italy.⁸⁰Cardiac Anaesthesia and Intensive Care 2, Emergency Institute of Cardiovascular Diseases, University of Medicine and Pharmacy Carol Davila, Bucharest, Romania. ⁸¹Department of Surgery, Azienda Ospedaliera Marche Nord, Pesaro, Italy. ⁸²Department of Abdominal Surgery, Vladimir City Emergency Hospital, Vladimir, Russia.⁸³Critical Care Unit, Complexo Hospitalario Universitario, La Coruna, Spain.⁸⁴Department of Infectious Diseases, Carlo Poma" Hospital ASST, Mantova, Italy. ⁸⁵Department of Surgery, Mansoura Faculty of Medicine, Mansoura, Egypt. ⁸⁶Laboratory of Microbiology and Virology, Amedeo di Savoia Hospital and ASL Città di Torino, Turin, Italy. ⁸⁷Department of Surgery, Aso Santa Croce e Carle, Cuneo, Italy. ⁸⁸Department of Surgery, Madda Walabu University Goba Referral Hospital, Bala-Robe, Ethiopia.⁸⁹Department of Surgery, Sakarya University, Adapazarı, Turkey. ⁹⁰Department of Surgery, East Surrey Hospital, Redhill, UK. ⁹¹Medical Clinic II, University Hospital Giessen, Glessen, Germany. ⁹²Department of Surgery, Istanbul Medeniyet University, Istanbul, Turkey. ⁹³Trauma and Orthopaedics, Stoke Mandeville Hospital, Aylesbury, UK. ⁹⁴Trauma and Orthopaedics Woodend Hospital, Aberdeen, UK. ⁹⁵Department of Surgery, SMS Medical College and Hospital, Adarsh, India.

⁹⁶Infectious Diseases Division, American University of Beirut Medical Center, Beirut, Lebanon.⁹⁷Department of Microbiology, Gandhi Medical College, Bhopal, India. ⁹⁸1St Department of Internal Medicine-Infectious Diseases, Hygeia Hospital, Marousi, Greece. ⁹⁹Department of Surgery, Jubilee Mission Medical College and RI, Thrissur, India. ¹⁰⁰Department of General Surgery, Jagiellonian University Medical College, Kraków, Poland.¹⁰¹Infectious Diseases and Internal Medicine Department, Royal Hospital, Muscat, Oman. ¹⁰²Department of Emergency Surgery, City Hospital, Mozyr, Belarus. ¹⁰³Pharmacology and Therapeutics, College of Health Sciences, Makerere University, Kampala, Uganda.¹⁰⁴Department of Surgery, Inje University Ilsan Paik Hospital, Goyang, South Korea.¹⁰⁵Department of Surgery, Chiba Emergency Medical Center, Chiba, Japan. ¹⁰⁶Discipline of Medicine, Pengiran Anak Puteri Rashidah Sa'adatul Bolkiah Institute of Health Sciences, Brunei Darussalam University, Darussalam, Brunei. ¹⁰⁷ Department of Surgery, UMC Zvezdara, Belgrade, Serbia. ¹⁰⁸Surgery No. 2 Unit, Kharkiv National Medical University, Kharkiv, Ukraine. ¹⁰⁹Emergency and Critical Care Center, Kurashiki Central Hospital, Kurashiki, Japan.¹¹⁰Department of Surgery, Urduliz-Alfredo Espinosa Hospital, Urduliz, Spain. ¹¹¹Department of Surgery, University Hospital of Heraklion, Heraklion, Greece. ¹¹²Department of Surgery, Faculty of Medicine Siriraj Hospital, Mahidol University, Bangkok, Thailand. ¹¹³1St Department of Surgery, Kavala General Hospital, Kavala, Greece. ¹¹⁴Department of Surgery, ASMN IRCCS, Reggio Emilia, Italy. ¹¹⁵General Surgery, Universidad Nacional de Asunción-Facultad de Ciencias Medicas, Hospital de Clínicas, Asuncion, Paraguay. ¹¹⁶Department of Trauma and Orthopedic Surgery, Cologne-Merheim Medical Center (CMMC), University Witten/Herdecke, Cologne, Germany. ¹¹⁷Third Department of Surgery, Tzaneio General Hospital, Piraeus, Greece. ¹¹⁸Department of Surgery, Azienda Ospedaliero Universitaria Policlinico, Bari, Italy. ¹¹⁹Department of General and Digestive Surgery, Hospital Universitario Doctor Peset, Valencia, Spain.¹²⁰Acute Care Surgery, Centre Hospitalier Universitaire de Nice, Nice University Hospital, Nice, France.¹²¹Department of Surgery, Emergency County Hospital of Craiova, Craiova, Romania. ¹²²Infectious Diseases and Clinical Microbiology, Hacettepe University Faculty of Medicine, Ankara, Turkey. ¹²³Infectious Diseases Department, Paediatric Hospital, Analysis and Synthesis Research Unit, Social Security Mexican Institute, Mexico City, Mexico. ¹²⁴Clinical Microbiology, Tribhuvan University Teaching Hospital, Institute of Medicine, Kathmandu, Nepal. ¹²⁵Plastic Surgery, Leeds General Infirmary, Leeds, UK. ¹²⁶Department of Surgery, Sandwell and West, Birmingham Hospitals NHS Trust, Lyndon, UK. ¹²⁷Department of Surgery, Hospital General La Mancha Centro, Alcazar de San Juan, Spain. ¹²⁸Department of Surgery, General University Hospital of Patras, Rio, Greece. ¹²⁹Department of Surgery, University of Medicine and Pharmacy Grigore T Popa, Iasi, Romania. ¹³⁰Trauma Centre, Groote Schuur Hospital and University of Cape Town, Cape Town, South Africa. ¹³¹Department of Surgery, Emergency Hospital of Bucharest, Carol Davila University of Medicine and Pharmacy, Bucharest, Romania.¹³²Department of Surgery, Trinity College, Dublin, Ireland. ¹³³Division of Trauma and Acute Care Surgery, Fundacion Valle del Lili, Cali, Colombia. ¹³⁴Emergency Surgery Department, AOU Careggi-Università di Firenze, Florence, Italy. ¹³⁵IVth Department of Surgery, Faculty of Medicine, Comenius University, Bratislava, Slovakia. ¹³⁶Surgical Department, General Hospital of Nikaia, Nikaia, Greece. ¹³⁷Surgical Department, Dr. Sulaiman Al Habib Hospital, Alfaisal University, Riyadh, Saudi Arabia. ¹³⁸Department of Surgery, Nicola Giannettasio Hospital, Corigliano-Rossano, Italy. ¹³⁹Department of Surgery, Baroda Medical College, Vadodara, India.¹⁴⁰Department of Advanced Medical and Surgical Sciences, Università degli Studi della Campania "Luigi Vanvitelli", Naples, Italy. 141 Department of Medical, Surgical and Experimental Sciences, University of Sassari, Azienda Ospedaliero Universitaria di Sassari, Sassari, Italy. ¹⁴²Department of Emergency Surgery, Parma University Hospital, Parma, Italy.¹⁴³Department of Surgery, Azienda USL of Ferrara-University of Ferrara, Ferrara, Italy.¹⁴⁴Abdominal Surgery Depart-ment, UMC Ljubljana, Ljubljana, Slovenia.¹⁴⁵Department of Surgery, Military Medical Academy, Sofia, Bulgaria. ¹⁴⁶Department of Surgery, Hospital Santo Tomás, Panama City, Panama.¹⁴⁷Department of Surgery, Universiti Sains Islam Malaysia, Nilai, Malaysia. ¹⁴⁸Unit of Pediatric Surgery, Bangladesh Shishu Hospital and Institute, Dhaka, Bangladesh. ¹⁴⁹Department for General and Abdominal Surgery, General Hospital Jesenice, Jesenice, Slovenia. ¹⁵⁰Department of Microbiology, University Hospital of the West Indies, Kingston, Jamaica.¹⁵¹Centro Hospitalar E Universitário São João, Porto, Portugal. ¹⁵²Department of Surgery, Kasturba Medical College, Manipal Academy of Higher Education, Manipal, India. ¹⁵³Department of Medicine, Division of Infectious Diseases, Universidad Pontificia Bolivariana, Medellín, Colombia. ¹⁵⁴Research Group on Cardiovascular and Pulmonary Diseases,

Clínica Cardio VID, Medellín, Colombia. ¹⁵⁵Emergency Surgery Department, San Filippo Neri Hospital, Rome, Italy. ¹⁵⁶Department of Surgery, Military Teaching Hospital, Hôpital Principal de Dakar, Dakar, Senegal.¹⁵⁷Drug Applied Research Center, Faculty of Medicine, Tabriz University of Medical Sciences, Tabriz, Iran. ¹⁵⁸Department of Microbiology and Immunology, Weill Bugando School of Medicine, Catholic University of Health and Allied Sciences, Mwanza, Tanzania.¹⁵⁹Department of Surgery, George Eliot Hospital NHS Trust, Nuneaton, UK.¹⁶⁰Department of Surgery, Instituto de Investigación Sanitaria Aragón, Miguel Servet University Hospital, Zaragoza, Spain.¹⁶¹Department of Surgery, Tan Tock Seng Hospital, Novena, Singapore. ¹⁶²Department of Surgery, Thammasat University Hospital, Khlong Luang, Thailand. ¹⁶³Department of Surgery, University Hospital Eurohospital, Plovdiv, Bulgaria. ¹⁶⁴Department of Medical and Surgical Sciences, University of Bologna, Forlì, Italy. ¹⁶⁵Infection Prevention and Control Unit, Centre des Massues, French Red Cross, Lyon, France. ¹⁶⁶Department of Surgery, Tbilisi State Medical University, Tbilisi, Georgia. ¹⁶⁷Department of General Surgery, E. Muscatello Augusta Hospital, Augusta, Italy. ¹⁶⁸Department of Pathology and Legal Medicine, Ribeirão Preto Medical School, University of São Paulo, Ribeirão Preto, Brazil. ¹⁶⁹Department of Surgery, Radboud University Medical Center, Nijmegen, The Netherlands. ¹⁷⁰Department of Surgery, St. Spiridon University Hospital "Grigore T Popa" University of Medicine and Pharmacy, lasi, Romania. ¹⁷¹ Department of Surgery, Medical Center University of Pécs, Pécs, Hungary. ¹⁷²Department of Medical and Surgical Sciences and Advanced Technologies, University of Catania, Catania, Italy. ¹⁷³Coordinación de Cirugía, Instituto Mexicano del Seguro Social, Mexico City, Mexico. 174 Department of Visceral Surgery and Medicine, Bern University Hospital, Bern, Switzerland. ¹⁷⁵Department of Surgery, Zliten Medical Center, Zilten, Libya. ¹⁷⁶Department of Surgery, Kerala Institute of Medical Sciences, Thiruvananthapuram, Kerala, India.¹⁷⁷Department of Surgery, School of Medical Sciences and University Hospital Sains Malaysia, Sains Malaysia University, Penang, Malaysia. ¹⁷⁸Department of General Surgery, Perm State Medical University N.a. Academician E.A. Wagner, Perm, Russia. ¹⁷⁹Department of Surgery, Amsterdam University Medical Center, Amsterdam, The Netherlands. ¹⁸⁰Emergency Surgery Department, San Filippo Neri Hospital, ASL Roma 1, Rome, Italy. ¹⁸¹Department of Surgery, AAST Cremona, Cremona, Italy. ¹⁸²Department of Clinical and Experimental Sciences, University of Brescia, Brescia, Italy. ¹⁸³Harborview Medical Center, Department of Surgery, University of Washington, Seattle, WA, USA. 184 Department of Surgery, Bufalini" Hospital, Cesena, Italy.

Received: 7 February 2022 Accepted: 28 February 2022 Published online: 17 March 2022

References

- Global Alliance for Infections in Surgery Working Group. A global declaration on appropriate use of antimicrobial agents across the surgical pathway. Surg Infect (Larchmt). 2017;18:846–53.
- Venter H, Henningsen ML, Begg SL. Antimicrobial resistance in healthcare, agriculture and the environment: the biochemistry behind the headlines. Essays Biochem. 2017;61:1–10.
- MacVane SH. Antimicrobial resistance in the intensive care unit: a focus on gram-negative bacterial infections. J Intensive Care Med. 2017;32:25–37.
- Rickard J, Beilman G, Forrester J, Sawyer R, Stephen A, Weiser TG, Valenzuela J. Surgical infections in low- and middle-income countries: a global assessment of the burden and management needs. Surg Infect (Larchmt). 2020;21:478–94.
- Sartelli M, Coccolini F, Abu-Zidan FM, Ansaloni L, Bartoli S, Biffl W, et al. Hey surgeons! It is time to lead and be a champion in preventing and managing surgical infections! World J Emerg Surg. 2020;15:28.
- Sartelli M, Pagani L, Iannazzo S, Moro ML, Viale P, Pan A, et al. A proposal for a comprehensive approach to infections across the surgical pathway. World J Emerg Surg. 2020;15:13.
- World Health Organization. Report on the burden of endemic health careassociated infection worldwide. https://apps.who.int/iris/handle/10665/ 80135. Accessed 29 Oct 2021.
- Schreiber PW, Sax H, Wolfensberger A, Clack L, Kuster SP, Swissnoso. The preventable proportion of healthcare-associated infections 2005–2016: systematic review and meta-analysis. Infect Control Hosp Epidemiol. 2018;39:1277–95.

- Baur D, Gladstone BP, Burkert F, Carrara E, Foschi F, Döbele S, et al. Effect of antibiotic stewardship on the incidence of infection and colonisation with antibiotic-resistant bacteria and *Clostridium difficile* infection: a systematic review and meta-analysis. Lancet Infect Dis. 2017;17:990–1001.
- Sawyer RG, Claridge JA, Nathens AB, Rotstein OD, Duane TM, Evans HL, et al. STOP-IT Trial Investigators. Trial of short-course antimicrobial therapy for intraabdominal infection. N Engl J Med. 2015;372:1996–2005.
- Sartelli M, Coccolini F, Kluger Y, Agastra E, Abu-Zidan FM, Abbas AES, et al. WSES/GAIS/SIS-E/WSIS/AAST global clinical pathways for patients with intraabdominal infections. World J Emerg Surg. 2021;16:49.
- Sartelli M, Weber DG, Ruppé E, Bassetti M, Wright BJ, Ansaloni L, et al. Antimicrobials: a global alliance for optimizing their rational use in intra-abdominal infections (AGORA). World J Emerg Surg. 2016;11:33.
- Eysenbach G, Wyatt J. Using the Internet for surveys and health research. J Med Internet Res. 2002;4:E13.
- 14. Kelley K, Clark B, Brown V, Sitzia J. Good practice in the conduct and reporting of survey research. Int J Qual Health Care. 2003;15:261–6.
- Zingg W, Holmes A, Dettenkofer M, Goetting T, Secci F, Clack L, et al. Hospital organisation, management, and structure for prevention of health-careassociated infection: a systematic review and expert consensus. Lancet Infect Dis. 2015;15:212–24.
- Allegranzi B, Zayed B, Bischoff P, Kubilay NZ, de Jonge S, de Vries F, et al. New WHO recommendations on intraoperative and postoperative measures for surgical site infection prevention: an evidence-based global perspective. Lancet Infect Dis. 2016;16:e288–303.
- Allegranzi B, Bischoff P, de Jonge S, Kubilay NZ, Zayed B, Gomes SM, et al. New WHO recommendations on preoperative measures for surgical site infection prevention: a evidence-based global perspective. Lancet Infect Dis. 2016;16:e276–87.
- Berríos-Torres SI, Umscheid CA, Bratzler DW, Leas B, Stone EC, Kelz RR, et al. Centers for Disease Control and Prevention guideline for the prevention of surgical site infection, 2017. JAMA Surg. 2017;152:784–91.
- 19. WHO Guidelines on Hand Hygiene in Health Care. https://www.who.int/ gpsc/5may/tools/who_guidelines-handhygiene_summary.pdf. Accessed 29 Oct 2021.
- Sartelli M, Labricciosa FM, Barbadoro P, Pagani L, Ansaloni L, Brink AJ, et al. The Global Alliance for Infections in Surgery: defining a model for antimicrobial stewardship-results from an international cross-sectional survey. World J Emerg Surg. 2017;12:34.
- Al-Hasan MN, Winders HR, Bookstaver PB, Justo JA. Direct measurement of performance: a new era in antimicrobial stewardship. Antibiotics (Basel). 2019;8:127.
- Doig CJ, Page SA, McKee JL, Moore EE, Abu-Zidan FM, Carroll R, et al. Ethical considerations in conducting surgical research in severe complicated intraabdominal sepsis. World J Emerg Surg. 2019;14:39.
- Kirkpatrick AW, Coccolini F, Ansaloni L, Roberts DJ, Tolonen M, McKee JL, et al. Closed or open after source control laparotomy for severe complicated intra-abdominal sepsis (the COOL trial): Study protocol for a randomized controlled trial. World J Emerg Surg. 2018;13:26.
- 24. De Waele JJ. Early source control in sepsis. Langenbecks Arch Surg. 2010;395:489–94.
- Bloos F, Thomas-Rüddel D, Rüddel H, Engel C, Schwarzkopf D, Marshall JC, et al. Impact of compliance with infection management guidelines on outcome in patients with severe sepsis: a prospective observational multicenter study. Crit Care. 2014;18:R42.
- Hecker A, Schneck E, Röhrig R, Roller F, Hecker B, Holler J, et al. The impact of early surgical intervention in free intestinal perforation: a time-to intervention pilot study. World J Emerg Surg. 2015;10:54.
- Fernandes Agreli H, Murphy M, Creedon S, Ni Bhuachalla C, O'Brien D, Gould D, et al. Patient involvement in the implementation of infection prevention and control guidelines and associated interventions: a scoping review. BMJ Open. 2019;9:e025824.
- 28. Brannigan ET, Murray E, Holmes A. Where does infection control fit into a hospital management structure? J Hosp Infect. 2009;73:392–6.

Publisher's Note

Springer Nature remains neutral with regard to jurisdictional claims in published maps and institutional affiliations.